

Secure Your Emails and Documents by Microsoft Azure Information Protection (AIP)

(2021 Updates for IT Coordinator)

Information Technology Services Centre January 2021

Agenda


- The Need for Document Protection
- Microsoft Information Protection
- Demo


The Need for Document Protection

The Need for Document Protection

 Maintaining a high level of document security keeps the University from loss of intellectual property, damage in reputation and facing legal consequences.











The Need for Document Protection

 <u>Data Classification and Data Governance Policy</u>, published in Aug 2016, proposes a comprehensive framework for protecting University's digital information, particularly <u>digital-based documents</u>.

Level	Data Classification	Definition	Example
1	Strictly Confidential	The HIGHEST level of security controls. Unauthorized disclosure of this data would cause severe adverse effect to individuals or on operations, assets and reputation of the University. The STRICTEST security policy should be applied even if this may incur considerable inconvenience to the users.	 Data deemed highly confidential by the University Data protected by regulations such as the Hong Kong Personal Data (Privacy) Ordinance Health/Patient information may or may not be regulated by Hospital Authority (HA)
2	Confidential	Unauthorized disclosure of this data would cause a moderate level of risk to individuals or the University. Strict security policy should be applied even if this may incur some inconvenience to the users.	 Data deemed confidential by the University Personal data (e.g. Student ID, staff ID) not classified as Level 1.

Microsoft Information Protection



Microsoft Azure Information Protection (AIP)

- Comprehensive data protection solution: AIP helps you to classify, label and protect the documents according to the confidential level of the information.
- Instant and automatic protection: Once a document is labelled, corresponding predefined security policy will be applied automatically to protect the document and limit the access against unauthorized person.
- Centralized access control: Protected content is only available to those having a valid CUHK staff account.

Convenient and Predefined Classification Labels and Visual Markings

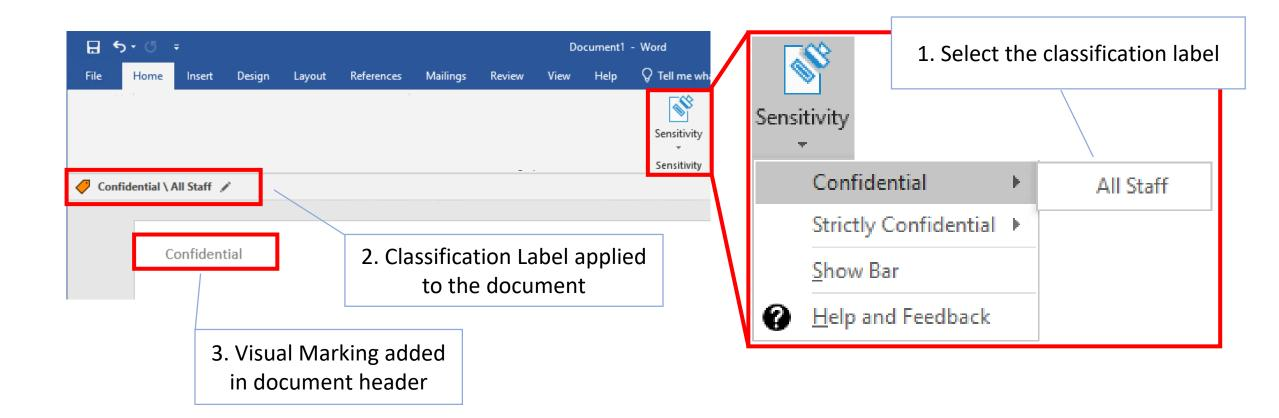
Corresponds to <u>Data Classification and Data Governance Policy</u>.

Classification Labels	Permissions to <u>all Staff</u>	Visual Markings in Office Documents / Emails	
Strictly Confidential	✓ View ✓ Reply / Reply-all	Header, and Footer Watermark (for Office Documents only)	
Confidential	 ✓ View ✓ Edit ✓ Save / Save-as / Export / Print ✓ Reply / Reply-all / Forward ✓ Copy-n-paste / screenshot 	Header and Footer	

^{*} Microsoft Word (.docx), Excel (.xlsx) and PowerPoint (.pptx)

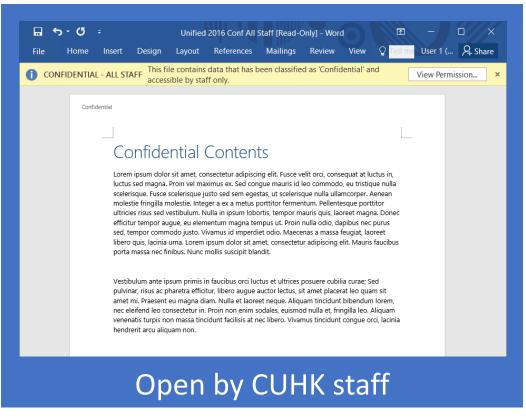
Protection for Word / Excel / PowerPoint

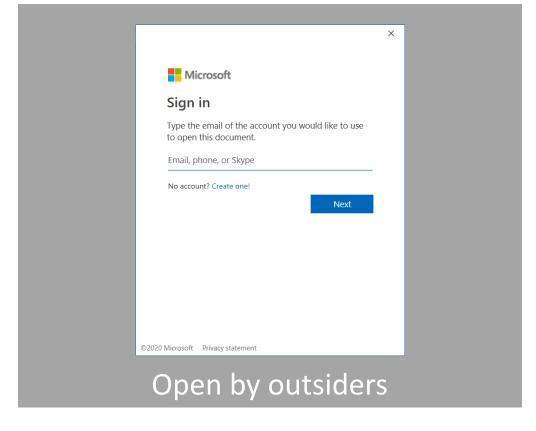
Protect Word / Excel / PowerPoint Documents in 1 click



Open Protected Documents

 Outsiders are unable to open protected documents as they are encrypted.







Protect PDF Files using AIP App


 Right-click the PDF file and click 'Classify and protect' from the context menu.

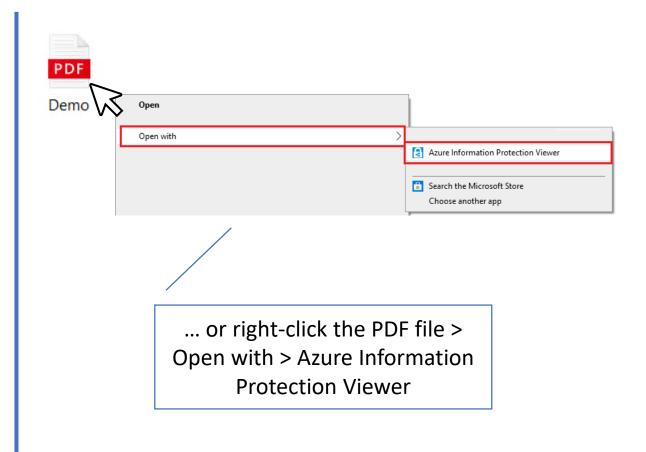


2. Select preferred protection and click 'Apply' from AIP app.

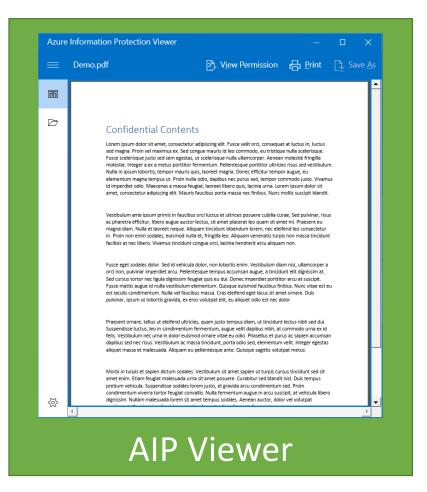


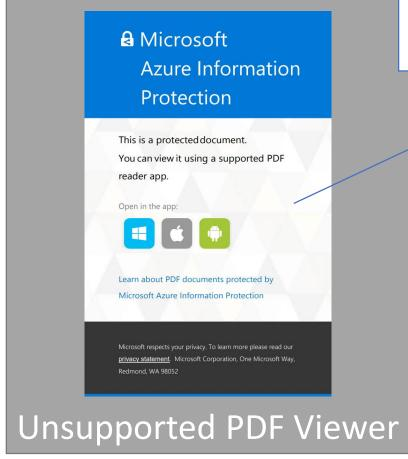
Open Protected PDF Files using AIP Viewer





Open Protected PDF Files using AIP Viewer (cont'd)





Standard message will be shown in unsupported PDF viewer.



Share Confidential Information to Specific Addressee Using Custom Permissions

- Example: Project account passwords.
- Could optionally set an expiry date.
- Flexible permission levels see table below.

Role	View	Edit / Save	Save-as / Export	Сору	Print	Reply / Reply-all	Forward	Full Control
Viewer	\checkmark					\checkmark		
Reviewer	√	√				✓	√	
Co-Author	√	√	✓	√	√	✓	√	
Co-Owner	√	√	√	√	√	√	√	✓

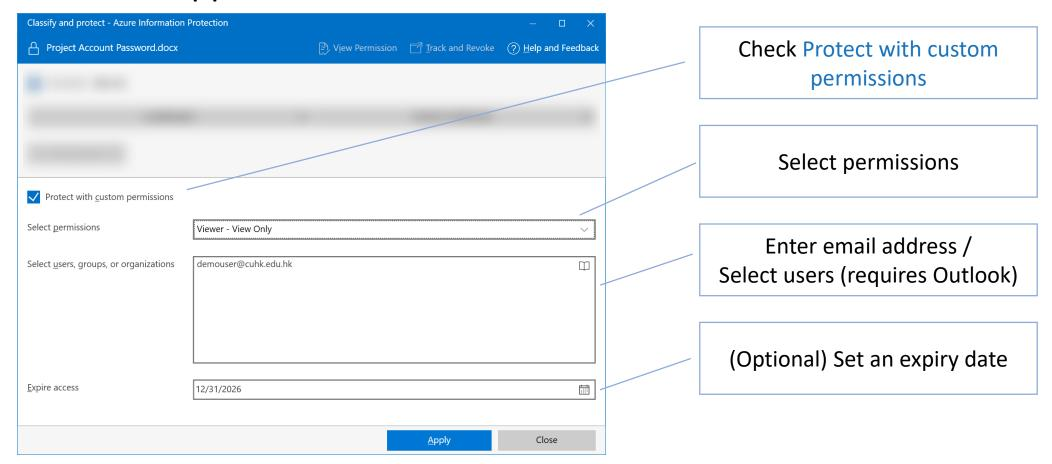
Protect Document with Custom Permissions

1. Right-click the file and click 'Classify and protect' from the context menu.



Protect Document with Custom Permissions

2. In the AIP app ...

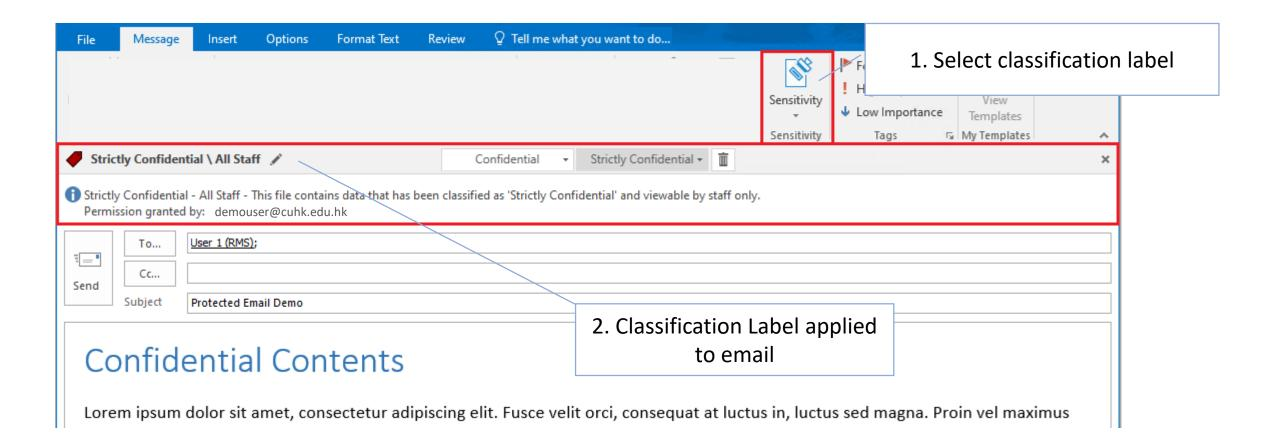


Labels vs. Custom Permissions

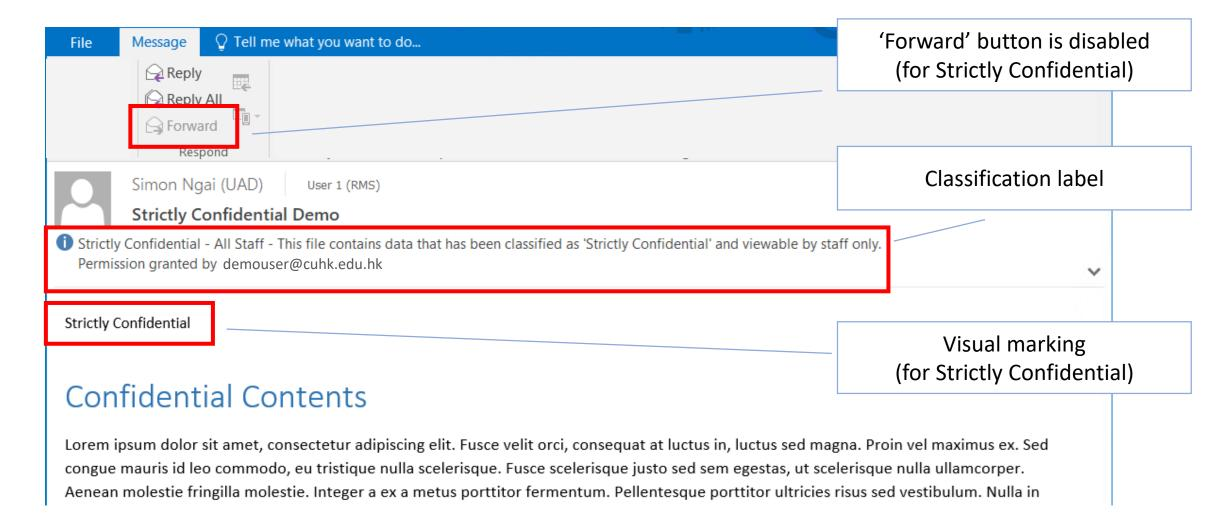
	Labels	Custom Permissions
Predefined Access Rights	√	
Headers and Watermark	\checkmark	
Applicable to Email	\checkmark	
Allow Access for Specific Users		√
Expire Access	√	



Protect Your Email in 1 click

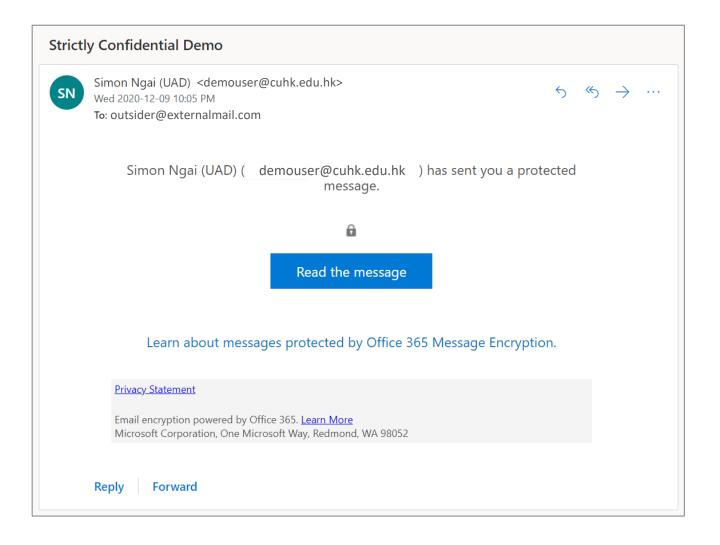


Read Protected Email – CUHK Staff



Read Protected Email – Outsider

 Outsider won't have access to the protected email.






Single Installer for All Features

- 1. Office add-ins
- 2. Classify and protect tool
- 3. PDF viewer



Installing AIP Client in Office

- New installations please request your departmental IT for help
- Existing users (important) please arrange an upgrade on or before
 31 Mar 2021



Old AIP Classic (v1) Client – No longer functional after 31 Mar 2021

New AIP Unified (v2) Client

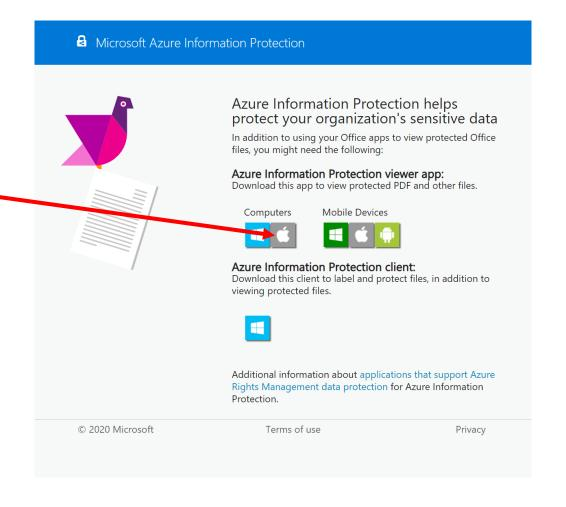
Installing AIP Client at Home – Windows

- Download the installer from ITSC Website
- Install AIP client for full capability.
- If AIP client is not installed, use Office 365 to view and create protected Office documents, but not for PDFs.



Installing AIP Client at Home – MacOS

- Use Office 365 to view and create protected Word / Excel / PowerPoint files.
- Download <u>Azure Information</u>
 <u>Protection viewer</u> app to view protected PDF files.



Start Protect Your Documents TODAY!

Demo

Create Protected Documents

- Word
- PDF

View Protected Documents

- By CUHK Staff
- By Outsiders

Send Protected Email

View Protected Email

- By CUHK Staff
- By Outsiders



- 1. Can a protected document be created using a Project Account?
 - Currently AIP Service is enabled for staff accounts only.
 - When a protected document is sent to project account (via email), users can open the protected document using his / her user identity.
 - Project Account owner can send a request to ITSC to enable AIP Service on Project Account if needed.

- 2. My faculty member used to forward all University emails to his/her personal email (e.g., Gmail). Does AIP also work in this scenario?
 - Protected email does NOT work (requires @cuhk.edu.hk mailbox).
 - Protected <u>attachment that included in an unprotected email</u>
 works. Please be reminded that to view the protected document,
 users are required to either (1) install latest AIP viewer or, (2)
 from 7 Jan 2021 onwards, open the protected file using Office
 2019/Office365.

Starting
Jan 2021

- 3. Can I send a message to student / alumni / vendor and don't allow them to forward it?
 - This is an advanced topic, achievable using <u>Outlook on the web</u> only and available <u>on or after 7 Jan 2021</u>.
 - CAUTION: do not mix up with 'labels' which is targeted to CUHK staff

Label / Custom Security Level	Target	Read	Сору	Forward	Open by Outsider
Label: Strictly Confidential – All Staff	CUHK Staff (@cuhk.edu.hk)	Yes	No	No	No
Label: Confidential – All Staff	CUHK Staff (@cuhk.edu.hk)	Yes	Yes	Yes	No
Encrypt	Specific recipient	Yes	Yes	Yes	Yes (using OTP*)
Do Not Forward	Specific recipient	Yes	No	No	Yes (using OTP*)

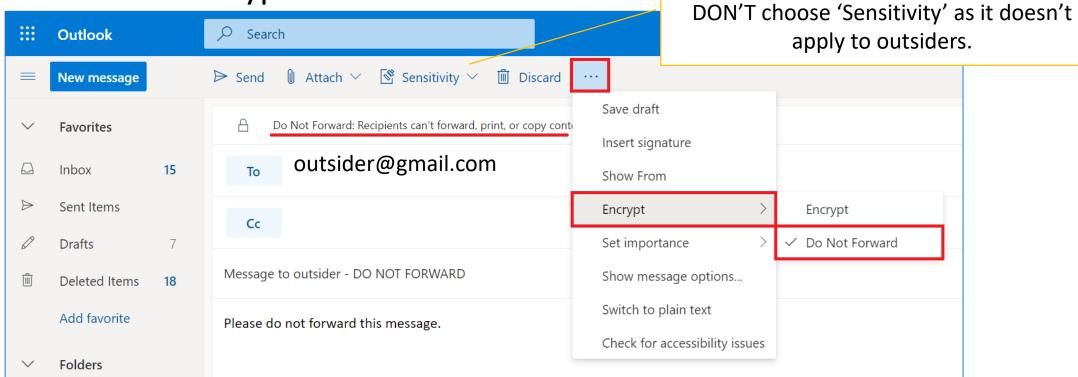
^{*} One-time passcode

Starting 7 Jan 2021

3. (Continued)

• Compose a message in Outlook on the web. Click ellipsis (...)

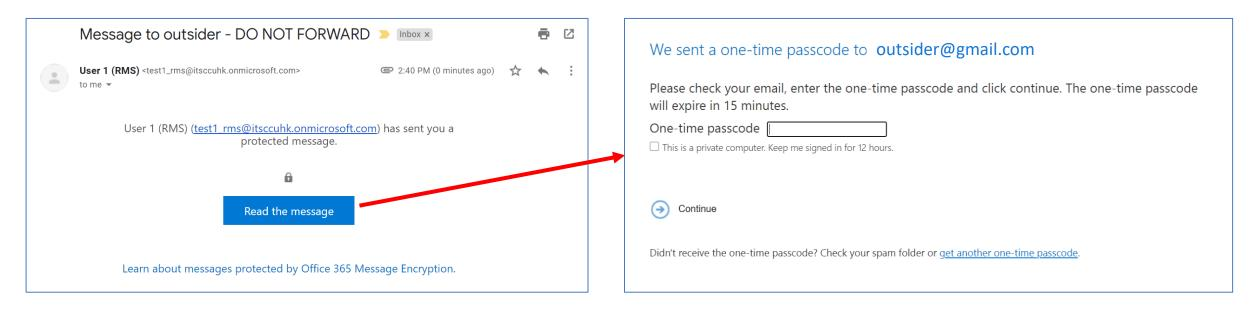
button > Encrypt > Do Not Forward.



Starting 7 Jan 2021

3. (Continued)

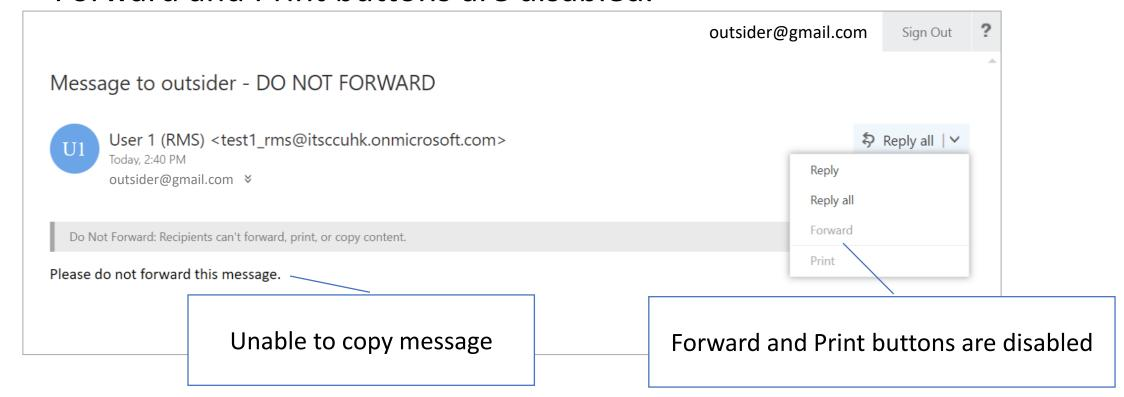
 Recipient will be asked to enter a one-time passcode. The code will be sent to user's mailbox as soon as 'Read the message button' is clicked.



Starting 7 Jan 2021

3. (Continued)

• Outsiders will see the message upon successful validation. Note Forward and Print buttons are disabled.

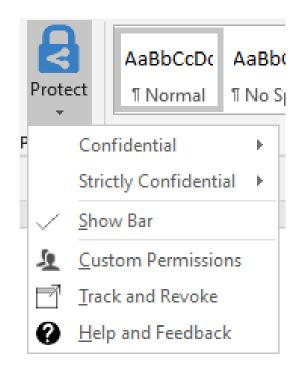


- 4. Will I still able to open documents protected using 'old' (v1) client after 31 March 2021?
 - Yes, documents protected using 'old' client could still be opened after 31 March 2021.
 - No actions needed for files protected using 'old' client.

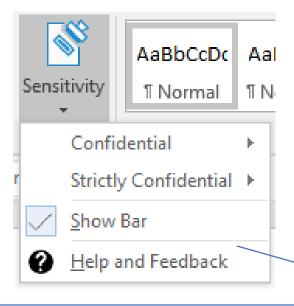
- 5. Must I keep my computer online in order to open protected documents?
 - Offline access is allowed for documents protected using Classification Label

Classification Label	Offline Access
Strictly Confidential	1 day
Confidential	7 days

Appendix 1: Major Changes in Unified Labeling (new) Client



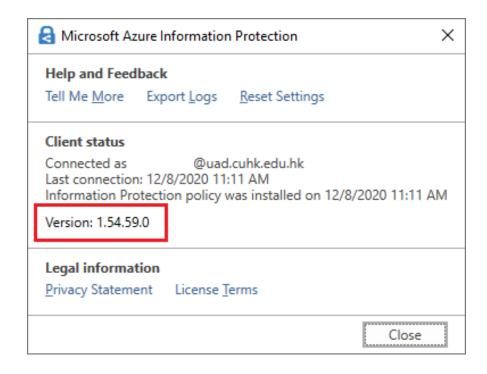
Classic Client (v1)



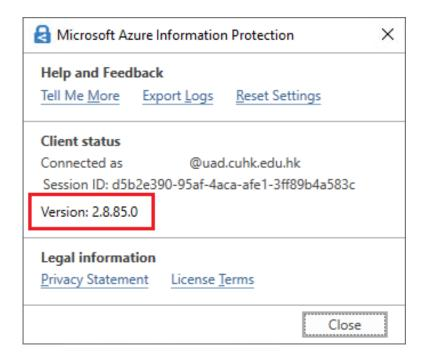
'Custom Permissions' no longer accessible from Office app 'Track and Revoke' is no longer supported

Unified Labeling Client (v2)

Appendix 1: Major Changes in Unified Labeling (new) Client



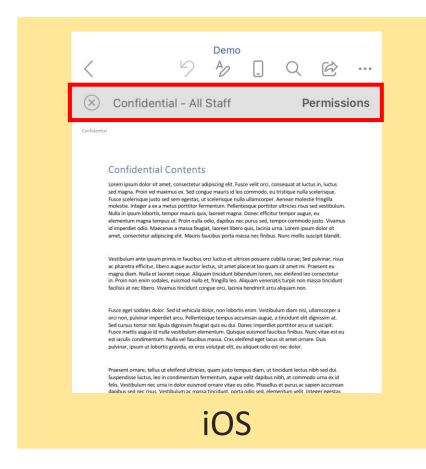
Classic Client (v1)

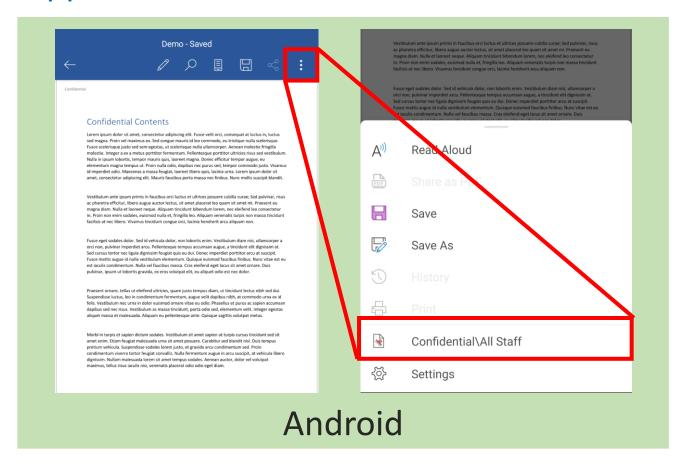


Unified Labeling Client (v2)

Appendix 2: Open Office Documents from Mobile Device

Use official Microsoft Office apps.





Appendix 3: Open Office Documents in Office 365, OneDrive and SharePoint (web)

Currently not supported.
 Please open protected
 files using desktop or
 mobile device.

 Same for OneDrive and SharePoint unless files are opened in desktop app via a network drive.

Microsoft Word



Sorry, Word can't open this document in a browser because it's protected by Information Rights Management (IRM). To view this document please open it in the desktop version of Microsoft Word.

Your feedback helps Microsoft improve Word. <u>Give</u> <u>feedback to Microsoft</u>

Edit in Desktop App

Appendix 4: Open PDF Documents using Azure Information Protection Viewer (iOS / Android)

Starting 7 Jan 2021

- Install Azure
 Information Protection
 Viewer (iOS / Android)
 prior opening
 protected PDF files.
- Open protected PDF files in AIP Viewer app.



Demo.pdf ₹% 品 Confidential Contents Lorem ipsum dolor sit amet, consectetur adipiscing elit. Fusce velit orci, consequat at luctus in, luctus sed magna. Proin vel maximus ex. Sed conque mauris id leo commodo, eu tristique nulla scelerisque, Fusce scelerisque justo sed sem egestas, ut scelerisque nulla ullamcorper. Aenean molestie fringilla molestie. Integer a ex a metus porttitor fermentum. Pellentesque porttitor ultricies risus sed vestibulum Nulla in ipsum lobortis, tempor mauris quis, laoreet magna. Donec efficitur tempor augue, eu elementum magna tempus ut. Proin nulla odio, dapibus nec purus sed, tempor commodo justo. Vivamus id imperdiet odio. Maecenas a massa feugiat, laoreet libero quis, lacinia urna. Lorem ipsum dolor sit amet, consectetur adipiscing elit. Mauris faucibus porta massa nec finibus. Nunc mollis suscipit blandit Vestibulum ante ipsum primis in faucibus orci luctus et ultrices posuere cubilia curae: Sed pulvinar, risus ac pharetra efficitur, libero augue auctor lectus, sit amet placerat leo quam sit amet mi. Praesent eu magna diam. Nulla et laoreet neque. Aliquam tincidunt bibendum lorem, nec eleifend leo consectetur in. Proin non enim sodales, euismod nulla et, fringilla leo. Aliquam venenatis turpis non massa tincidunt facilisis at nec libero. Vivamus tincidunt conque orci, lacinia hendrerit arcu aliquam non Fusce eget sodales dolor. Sed id vehicula dolor, non lobortis enim. Vestibulum diam nisi, ullamcorper a orci non, pulvinar imperdiet arcu. Pellentesque tempus accumsan augue, a tincidunt elit dignissim at. Sed cursus tortor nec ligula dignissim feugiat quis eu dui. Donec imperdiet porttitor arcu at suscipit. Fusce mattis augue id nulla vestibulum elementum. Quisque euismod faucibus finibus. Nunc vitae est eu est iaculis condimentum. Nulla vel faucibus massa. Cras eleifend eget lacus sit amet ornare. Duis pulvinar, ipsum ut lobortis gravida, ex eros volutpat elit, eu aliquet odio est nec dolor Praesent ornare, tellus ut eleifend ultricies, quam justo tempus diam, ut tincidunt lectus nibh sed dui Suspendisse luctus, leo in condimentum fermentum, augue velit dapibus nibh, at commodo urna ex id felis. Vestibulum nec urna in dolor euismod ornare vitae eu odio. Phasellus et purus ac sapien accumsan dapibus sed nec risus. Vestibulum ac massa tincidunt, porta odio sed, elementum velit. Integer egestas aliquet massa et malesuada. Aliquam eu pellentesque ante. Quisque sagittis volutnat metus Morbi in turpis et sapien dictum sodales. Vestibulum sit amet sapien ut turpis cursus tincidunt sed sit amet enim. Etiam feugiat malesuada urna sit amet posuere. Curabitur sed blandit nisl. Duis tempus pretium vehicula. Suspendisse sodales lorem justo, et gravida arcu condimentum sed. Proin condimentum viverra tortor feugiat convallis. Nulla fermentum augue in arcu suscipit, at vehicula libero dignissim. Nullam malesuada lorem sit amet tempus sodales. Aenean auctor, dolor vel volutpat maximus, tellus risus iaculis nisi, venenatis placerat odio odio eget diam. Protected file viewed in AIP viewer

iOS: 'Share file via...' and pick AIP Viewer

Appendix 5: Open PDF Documents using Azure Information Protection Viewer (iOS / Android)

Starting 7 Jan 2021

- Install Azure
 Information Protection
 Viewer (iOS / Android)
 prior opening
 protected PDF files.
- Open protected PDF files in AIP Viewer app.

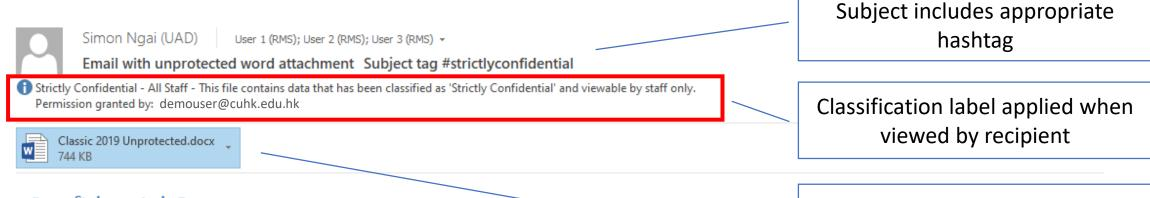
Demo PDF Simon Ngai (UAD) Demo.pdf Open with AIP Viewer Just once Always

Demo.pdf Confidential Contents Lorem josum dolor sit amet, consectetur adjoiscing elit. Fusce velit orci, consequat at luctus in, luctus sed magna. Proin vel maximus ex. Sed congue mauris id leo commodo, eu tristique nulla scelerisque. Fusce scelerisque justo sed sem egestas, ut scelerisque nulla ullamcorper. Aenean molestie fringilla molestie. Integer a ex a metus porttitor fermentum. Pellentesque porttitor ultricies risus sed vestibulum. Nulla in ipsum lobortis, tempor mauris quis, lagreet magna. Donec efficitur tempor augue, eu elementum magna tempus ut. Proin pulla odio, danihus nec purus sed, tempor commodo justo. Vivamus id imperdiet odio. Maecenas a massa feugiat, laoreet libero quis, lacinia urna. Lorem ipsum dolor sit amet, consectetur adipiscing elit. Mauris faucibus porta massa nec finibus. Nunc mollis suscipit blandit. Vestibulum ante ipsum primis in faucibus orci luctus et ultrices posuere cubilia curae; Sed pulvinar, risus ac pharetra efficitur, libero augue auctor lectus, sit amet placerat leo quam sit amet mi. Praesent eu magna diam. Nulla et lagreet neque. Aliquam tincidunt hibendum lorem, nec eleifend leg consectetur in. Proin non enim sodales, euismod nulla et, fringilla leo, Aliquam venenatis turpis non massa tincidum facilisis at nec libero. Vivamus tincidunt congue orci, lacinia hendrerit arcu aliquam non Fusce eget sodales dolor. Sed id vehicula dolor, non lobortis enim. Vestibulum diam nisi, ullamcorper a orci non, pulvinar imperdiet arcu. Pellentesque tempus accumsan augue, a tincidunt elit dignissim at. Sed cursus tortor nec ligula dignissim feugiat quis eu dui. Donec imperdiet porttitor arcu at suscipit. Fusce mattis augue id nulla vestibulum elementum. Quisque euismod faucibus finibus. Nunc vitae est eu est jaculis condimentum. Nulla vel faucibus massa. Cras eleifend eget lacus sit amet ornare. Duis pulvinar, ipsum ut lobortis gravida, ex eros volutpat elit, eu aliquet odio est nec dolor Praesent ornare, tellus ut eleifend ultricies, quam justo tempus diam, ut tincidunt lectus nibh sed dui. Suspendisse luctus, leo in condimentum fermentum, augue velit dapibus nibh, at commodo urna ex id felis. Vestibulum nec urna in dolor euismod ornare vitae eu odio. Phasellus et nurus ac sanien accumsan dapibus sed nec risus. Vestibulum ac massa tincidunt, porta odio sed, elementum velit. Integer egestas aliquet massa et malesuada. Aliquam eu pellentesque ante. Quisque sagittis volutpat metus. Morbi in turpis et sapien dictum sodales. Vestibulum sit amet sapien ut turpis cursus tincidunt sed sit amet enim. Etiam feugiat malesuada urna sit amet posuere. Curabitur sed blandit nisl. Duis tempus pretium vehicula. Suspendisse sodales lorem justo, et gravida arcu condimentum sed. Proin condimentum viverra tortor feugiat convallis. Nulla fermentum augue in arcu suscipit, at vehicula libero dignissim. Nullam malesuada lorem sit amet tempus sodales. Aenean auctor, dolor vel volutpa Protected file viewed in AIP viewer

Android: Choose AIP Viewer when prompted

Appendix 6: Send Protected Email (Tips)

- Put #confidential and #strictlyconfidential hashtag in your email subject to achieve the same result.
- It also works when sending email using third-party email clients.



Confidential Contents

Lorem ipsum dolor sit amet, consectetur adipiscing elit. Fusce velit orci, consequat at luctus in, luctus sed magna. Proin vel maximus ex. Sed congue mauris id leo commodo, eu tristique nulla scelerisque. Fusce scelerisque justo sed sem egestas, ut scelerisque nulla ullamcorper. Aenean molestie fringilla molestie. Integer a ex a metus porttitor fermentum. Pellentesque porttitor ultricies risus sed vestibulum. Nulla in ipsum lobortis, tempor mauris quis, laoreet magna. Donec efficitur tempor augue, eu elementum magna

Attachment and content will have corresponding restrictions applied, through visual marking is not available