

# Forwarding Emails from Office 365 / @Link to Your Personal Mailbox

#### **Table of Contents**

### A. Setup auto-forwarding from CUHK mail box to personal email.





(For Staff only) If you have enrolled your account to use <u>DUO two-factor authentication</u>, you will see the following screen verifying you by the 2nd factor as step 2 below. Otherwise, please directly go to step 3.

CUHK LOGIN For Office 365, @Link, LibrarySearch and more Welcome CUHKAD For security reasons, we require additional information to verify your account
E Settings
Send Me a Push
Enter a Passcode
Remember me for 1 hour

## 2A. For using DUO Push

On your mobile device, a "Login Request" notification will be popped out from the app DUO Mobile. Tap the notification on your mobile device and tap Approve.

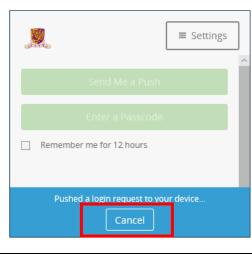
Otherwise, please open the mobile app DUO Mobile.



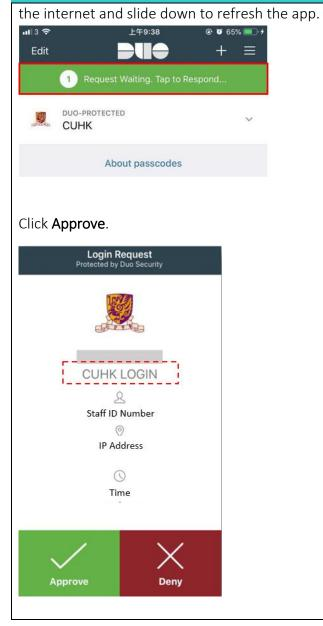
Tap the green bar **"Request Waiting"** on the top. If you do not see the bar, please check if you are connected to

## 2B. For using DUO Passcode

Click **Cancel** in the web browser.

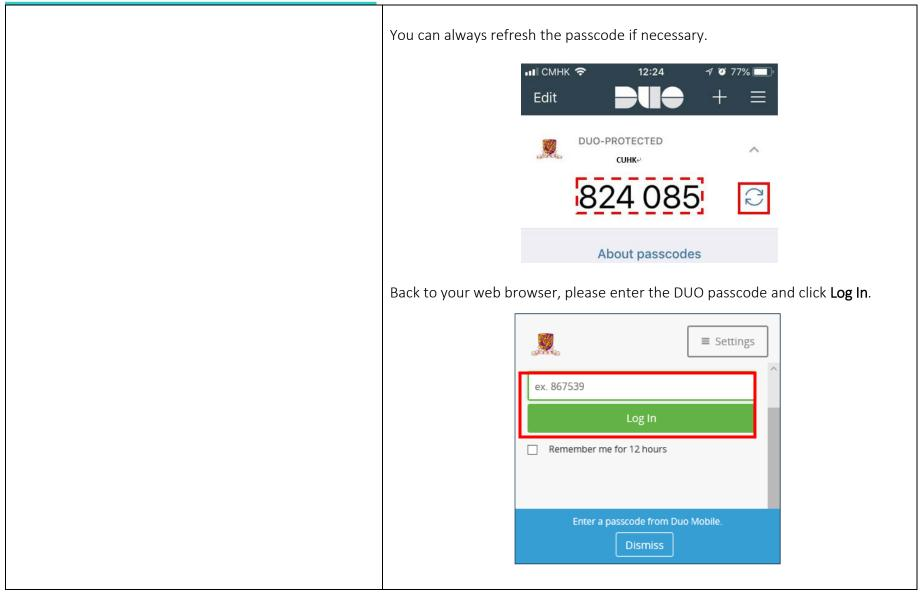






Click Enter a Passcode.		
Settings ≡ Settings		
Send Me a Push		
Enter a Passcode		
Remember me for 12 hours		
Please open the mobile app <b>DUO Mobile</b> on your mobile device.		
On your mobile, tap <b>DUO-PRITECTED CUHK</b> to view the passcode.		
DUO-PROTECTED CUHK	~	
About passcodes		







3. Click the <b>Gear Icon</b> on the right top corner. In the search box under <b>Settings</b> , please enter <b>"forward"</b> . Click <b>Forwarding</b> .	Settings   forward   Forwarding   Forward email to another email address.
4. Select <b>Start forwarding</b> and enter the designated email address under <b>Forward my email to</b> .	Save X Discard
You are recommended to check Keep a copy of forwarded messages to save an email copy in your mailbox here.	Forwarding
manbox here.	Start forwarding
Click Save.	Forward my email to:
	Enter an email address
	Keep a copy of forwarded messages
	Stop forwarding



Prepared by: User Support Services, Information Technology Services Centre

Last Update: 14 Sep 2018

Copyright © 2018. All Rights Reserved. Information Technology Services Centre,

The Chinese University of Hong Kong