

# Windows Virtual Desktop (WVD) User Guide – WVD Client Access on Windows

(This user guide uses Windows 10 as illustration.)

#### Table of Contents

A.	Get Started	. 1
В.	Install a WVD client (One-time installation)	. 2
C.	Subscribe the WVD service (At first time usage)	. 4
D.	Connect to WVD	. 6

#### For enquiries, please contact ITSC

- Hotline: 3943 8845 (during office hours)
- Online Service Desk: <a href="http://servicedesk.itsc.cuhk.edu.hk">http://servicedesk.itsc.cuhk.edu.hk</a> > Get help > General Enquiries

### A. Get Started

Windows Virtual Desktop (WVD) provides an alternate option for application administrator users to acquire a secure virtual desktop environment. WVD complies with all the workstation security standards that stipulated in Security Policy for Handling Personal Data. It can be accessed through a (1) web browser or (2) WVD client. This document describes the access through a WVD client.

#### **Prerequisites:**

DUO Two Factor Authentication (**2FA**) is mandatory when using WVD. You must enable DUO 2FA on your account and install DUO Mobile App on your mobile in advance. Details: https://www.itsc.cuhk.edu.hk/all-it/information-security/two-factor-authentication-2fa/

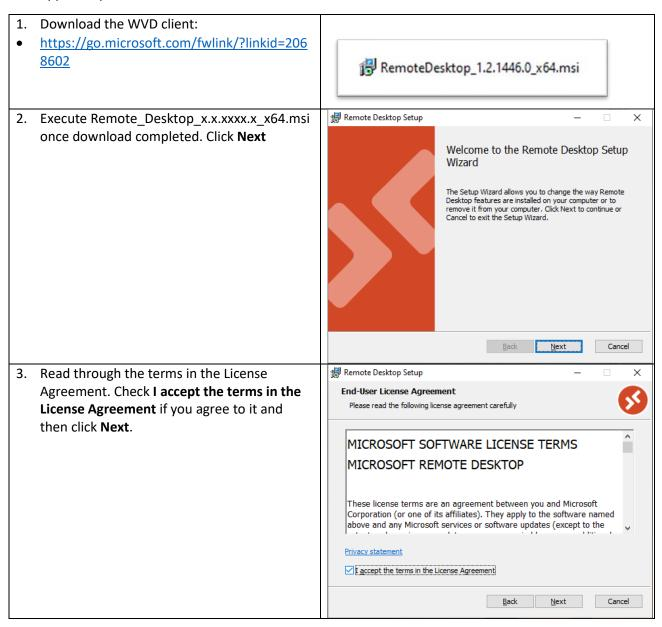
# Supported Operating Systems and Browsers:

Browser	Supported OS	Notes
Microsoft Edge	Windows	
Internet Explorer	Windows	Version 11 or later
Apple Safari	macOS	
Mozilla Firefox	Windows, macOS, Linux	Version 55 or later
Google Chrome	Windows, macOS, Linux,	
	Chrome OS	

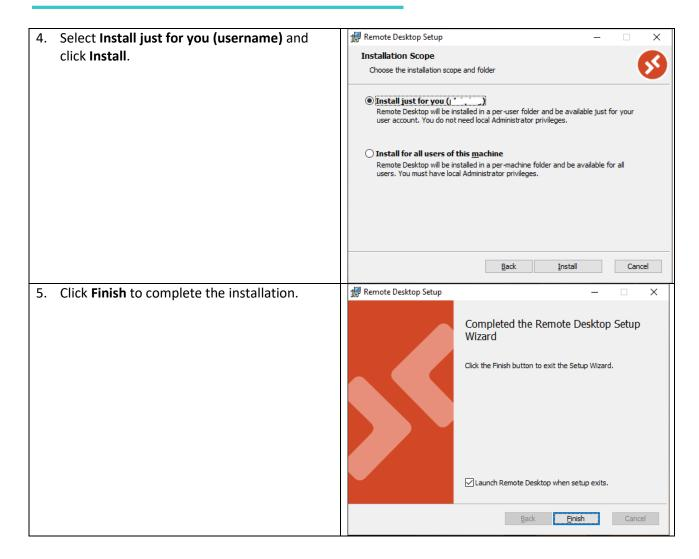


# B. Install a WVD client (One-time installation)

#### The supported platform:



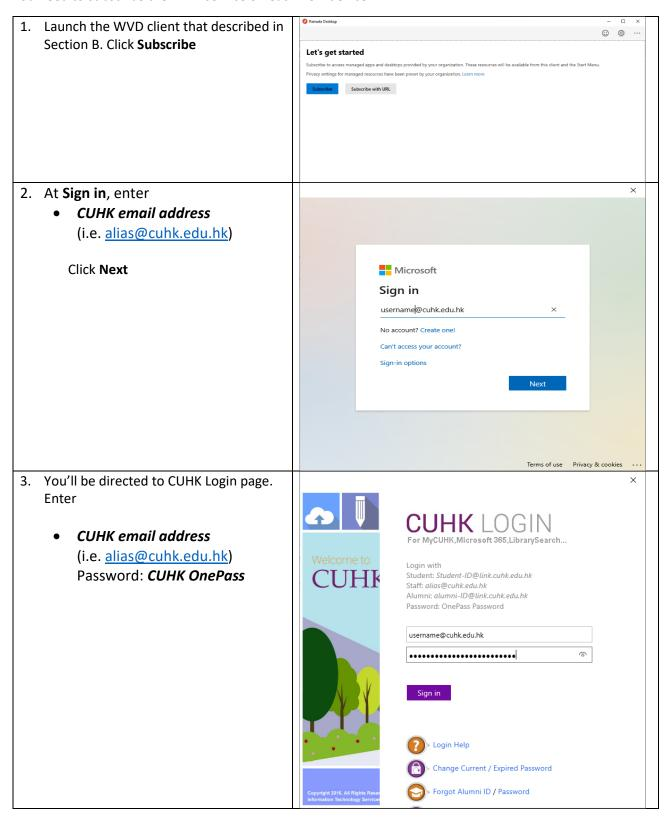






# C. Subscribe the WVD service (At first time usage)

You need to subscribe the WVD service on each new device.



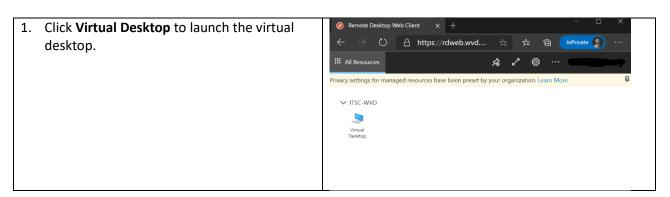


4. You'll be prompted for DUO 2FA authentication. Check and accept the 2FA prompt on your device. CUHK LOGIN
For MyCUHK, Microsoft 365, Library Search... to verify your account (philipling@cuhk.edu.hk) **CUH**k ■ Settings 9 Device: ios 11 (ios) ember me for 12 hours Information Technology Services Centre
The Chinese University of Hong Kong 5. If you see the warning "Edge is out of date", click Skip to continue **CUHK** LOGIN For security reasons, we require additional information to verify your account (philipling@cuhk.edu.hk) **CUHK** Edge is out of date Out-of-date browsers are a security concern. Check for Edge updates in Windows Update. ✓ Latest version - Recommended ▲ Your version - Over 5 months out of date See how to update Windows II Skip Information Technology Services Centre
The Chinese University of Hong Kong

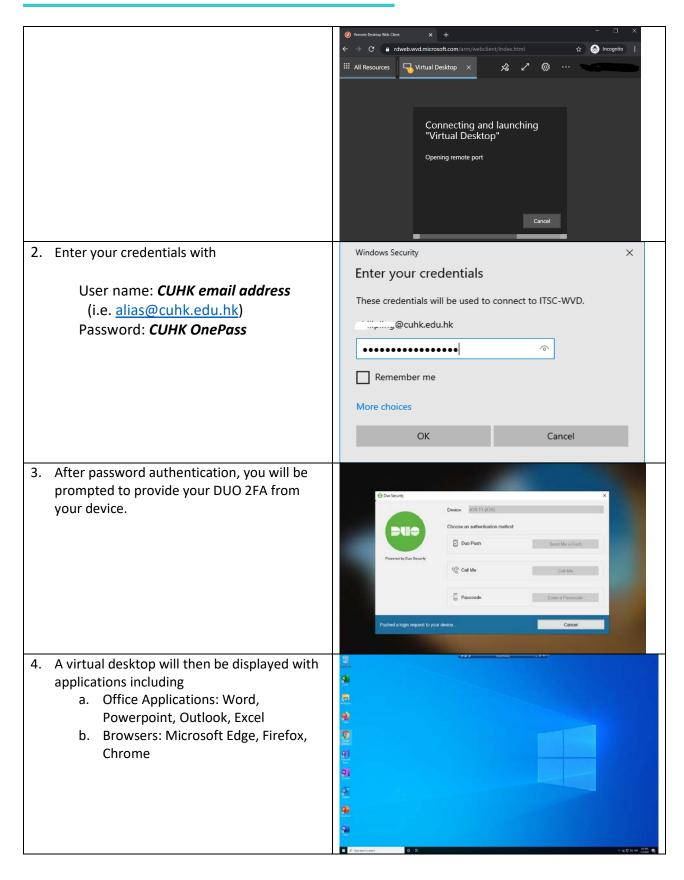


6. Uncheck Allow my organization to X manage my device, and click "No, sign in to this app only" to continue. Stay signed in to all your apps Windows will remember your account and automatically sign you in to your apps and websites on this device. You may need to let your organization manage some settings on your device. Allow my organization to manage my device No, sign in to this app only Remote Desktop Web Client × + 7. You will then find Virtual Desktop  $\leftarrow$   $\rightarrow$   $\circlearrowleft$  https://rdweb.wvd....  $\not\simeq$   $\not\simeq$  lnPrivate  $\overset{\bullet}{\square}$  ... displayed and it also means that the ☆ 2 🕸 … subscription has been successfully made. Privacy settings for managed resources have been preset by your organization. Learn More ✓ ITSC-WVD

# D. Connect to WVD









- 5. You can now open any browsers to access the following applications
  - a. CUSIS
  - b. CUPIS
  - c. PG Admission System (GS Platform (Division))
  - d. UG Admission System

Note: To reduce the risk of data leakage, copyand-paste/drag-and-drop files to/from WVD are disabled. Instead, users may use OneDrive and SharePoint to upload or download files.



Prepared by: Information Technology Services Centre

Last Update: Nov 2020

Copyright © 2020. All Rights Reserved. Information Technology Services Centre, The Chinese University of Hong Kong