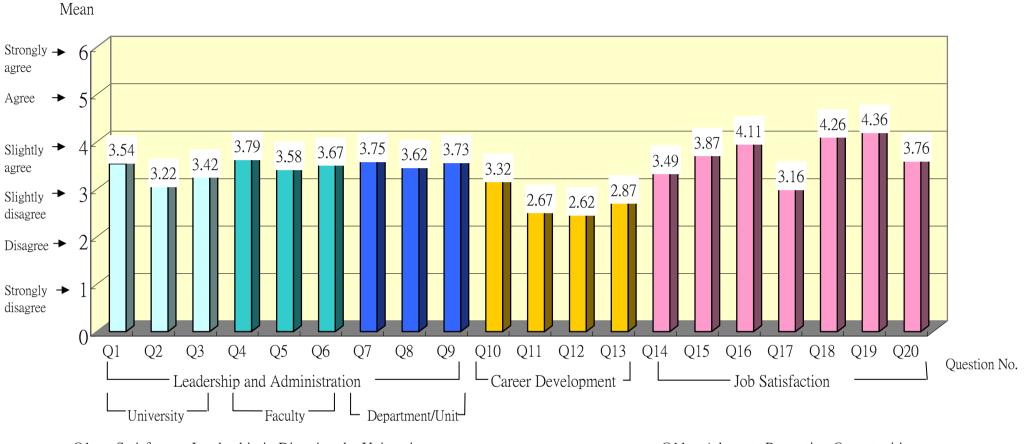
Figure 1 Opinion on University Leadership and Administration, Career Development, and Job Satisfaction: Mean Values (20 Items)



Q1 : Satisfactory Leadership in Directing the University

Q2 : Satisfactory Transparent and Receptive University Administration

Q3 : Satisfactory Overall Performance of the University's Administration

Q4 : Satisfactory Leadership in Directing the Faculty

Q5: Satisfactory Transparent and Receptive Faculty Administrative

Q6: Satisfactory Overall Performance of the Faculty's Administration

Q7 : Satisfactory Leadership in Directing the Department/Unit

Q8: Satisfactory Transparent and Receptive Department/Unit Administration

Q9 : Satisfactory Overall Performance of the Department's/Unit's Administration

Q10: Adequate Opportunities in Career Planning/Development

Q11: Adequate Promotion Opportunities

Q12: Fair and Transparent Promotion Scheme

Q13: Fair Promotion Experience

Q14: Fair and Appropriate Workload

Q15: Fair and Appropriate Job Appraisal

Q16: Collegial Work Environment

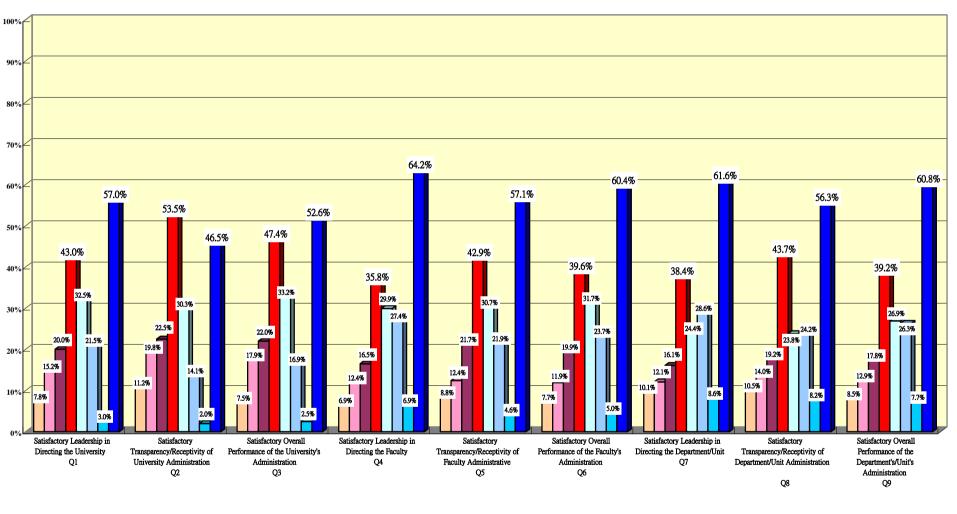
Q17: High Morale in Department/Unit

Q18: Due Respect by Students

Q19: Due Respect by Peers/Co-workers

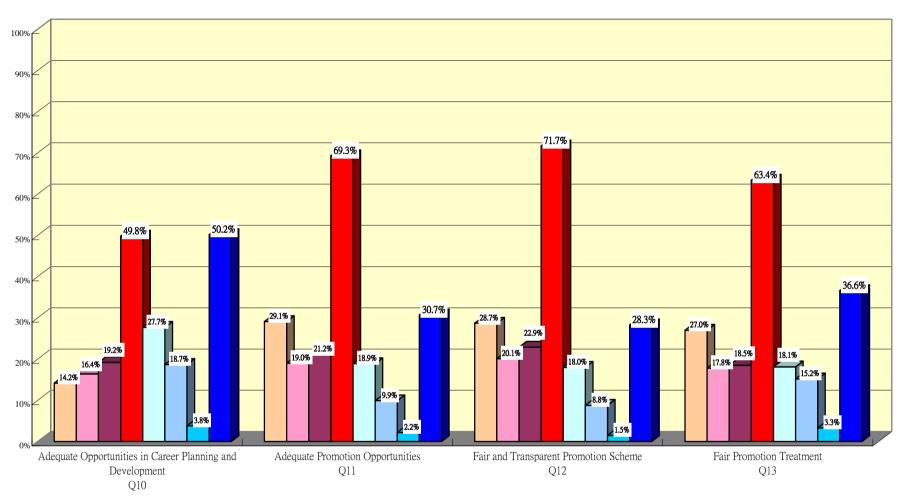
Q20: Overall Work/Profession Satisfaction













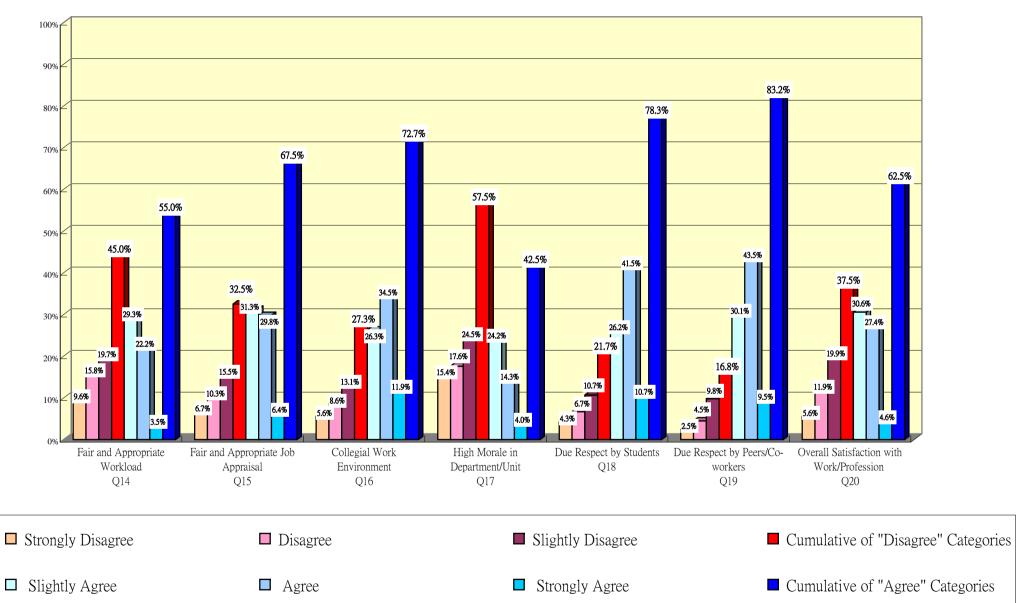
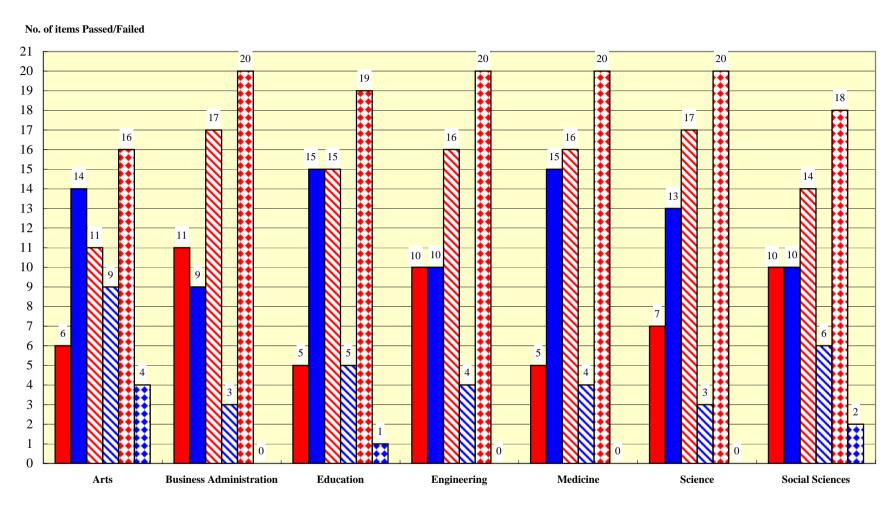



Figure 2C Distribution of Opinion : Job Satisfaction (Table 1)

Figure 3 Summary of Performance by Faculties Against Threshold (Tables 2-4)





<sup>\*</sup> Law is excluded due to limited responses.