## Learning with Tech Overview for Students

2020/21 Term 1

# **A very Special**

to:

eLearning Student Ambassadors

- Joyce LEE, Year 2, Biomedical Sciences

Thank

You

- Susan TO, Year 4, Nursing
- Rebecca WONG, Year 4, Sociology

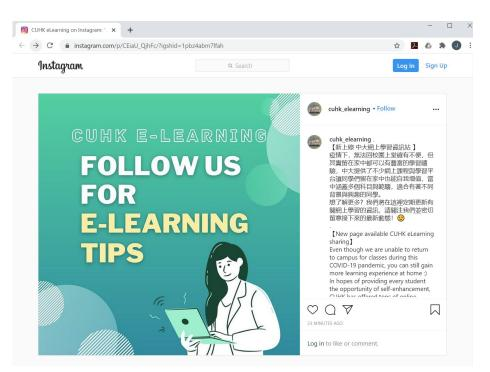


cuhk\_elearning

1 post 4 followers 1 following

CUHK eLearning CUHK eLearning info sharing www.elearning.cuhk.edu.hk







#### • Equipment for online learning?

Desktop computer, Laptop, Tablet, Smartphone?

# Internet connection for online learning? Speed, Stability, Mobile data quota? Are you READY?

- Familiarity with tools / software / platforms for online learning?
  - Video conferencing system
    - Zoom? MS Teams? Blackboard?
  - Learning management system (LMS) / Collaboration Tool / Site
    - Blackboard? MS365? OneNote Class Notebook? MS Teams?
  - Student responses system: uReply, Kahoot?
  - MOOC platforms: Coursera, XueTangX, CNMOOC, edX, Future Learn?

• Need additional help?



eLearning@CUHK - one stop access

## eLearning Platform





#### Blackboard

- ★ Lecture note
- ★ Tutorial questions
- ★ Assignments
- ★ Announcement



Access class recording (NOT all subjects are recorded) !

Student Guide



Student Guide (video) ITSC Guide





## eLearning Platform



# **⑤** VeriGuide<sup>™</sup>維誠

- ★ Developed by CUHK
- $\star$  Assignment collection
- ★ Plagiarism Detection
- ★ Remember to sign the Declaration form !! (some teacher don't require, so take note on that !)

#### **⑤** VeriGuide<sup>™</sup> Express ?

- $\star$  Divert upload traffic
- ★ 15 mins pending time !!



User Guide



Developed by CUHK Student Response System (SRS)

	Language	_
	English	
	u Reply	
Ses	ssion Number (Required)	
npu	ut Computer ID (with	า "s"
Stu	idents ID (Optional)	-
Stu	ident Name (Optional)	
	Remember my student ID and student na	me
	JOIN	





## Why can't I access some CUHK websites?

#### CUHK VPN (Virtual Private Network)

★ Connect to campus network over non-CUHK network access



TSC Guide

#### DUO Two Factor Authentication (2FA)

 $\star$  enhance authentication mechanism



#### eLearning Resources







The Independent Learning Centre 自學中心

- ★ FREE Workshop / Guest Talk
- ★ Public Exam Resources (eg. IELTS / TOEFL)
- ★ Guided Study Plan (GSP) Program







g Public Exam Preparation

Job Preparation



香港中文大學圖書館 The Chinese University of Hong Kong Library



Library Orientation for New Students

Join the 30 mins library orientation webinar ! (7 - 18 September 2020)

#### 7 libraries:

- 1. University Library
- 2. New Asia College Chien Mu Library
- 3. Chung Chi College Elisabeth Luce Moore Library
- 4. United College Wu Chung Library
- 5. Li Ping Medical Library (at local teaching hospital)
- 6. Architecture Library
- 7. Lee Quo Wei Law Library

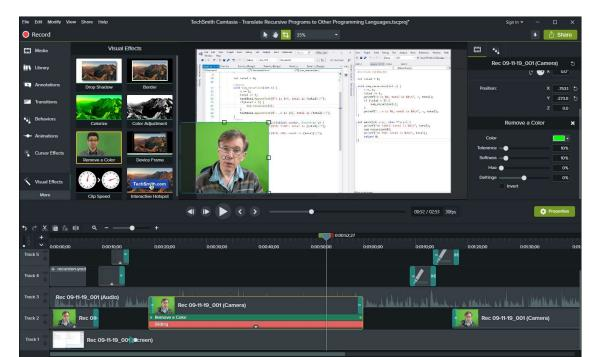
#### FREE video editing software !!





ITSC guide + installation

#### ★ professional screen recording & video editing software



#### Free Online Courses



Collaborating Centre for Oxford University and CUHK for Disaster and Medical Humanitarian Response CCOUC 災害與人道救援研究所

10 **FREE** online courses

Get a **certificate** upon completion


Registration open until : **31st March 2021** 

Course open for study until: 30th April 2021



# CUHK Apps Just to mention those essential ones ...





#### **Other Resources**



#### Weekly Digest of Mass Mail



Mass Mail System	香港中文大學,資訊科技服務處 Information Technology Services Centre, CUHK
Digest of CUHK Mass Mails for Undergraduate Students	Guidelines for Mass Mail by ITSC
Digest 2020/08/14	Expand all Collapse all
🙀 Announcements	
Seminars / Forums / Programmes / Workshops	
Events / Activities	
Prevalence in the second secon	
New Owners Wanted! - FREE furniture & equipment	

For request submissions, please submit them at <a href="https://cumassmail.itsc.cuhk.edu.hk">https://cumassmail.itsc.cuhk.edu.hk</a> For enquiries, please write to: <a href="http://servicedesk.itsc.cuhk.edu.hk">https://servicedesk.itsc.cuhk.edu.hk</a>

Copyright © 2013. All Rights Reserved. The Chinese University of Hong Kong.

## How was our final exams last semester ? (An example. There are other arrangements)



Full Guidelines from RES (last semester version)



Open 🏅	zoom	using smartphones
--------	------	-------------------

- 2. Show SID 2 + blank papers
- 3. Open Lockdown Browser + Respondus Monitor
- 4. Go through the checkings (takes time !)
- 5. Start your exam
- 6. Ask questions through **ZOOM** (3
  - \*can close camera
- 7. Submit when you are done.



Good Luck,



Student Guide (lockdown browser)



# Q&As, Additional Demo

# Thank you!